

The University of Texas at Austin Electrical and Computer Engineering Cockrell School of Engineering

Fall 2021

ADVANCED TOPICS IN COMPUTER VISION

Atlas Wang Assistant Professor, The University of Texas at Austin

Visual Informatics Group@UT Austin https://vita-group.github.io/

Supervised Learning

Feature Space \mathcal{X}

Label Space \mathcal{Y}

Goal:Construct a **predictor** $f : \mathcal{X} \to \mathcal{Y}$ to minimize

 $R(f) \equiv \mathbb{E}_{XY} \left[\mathsf{loss}(Y, f(X)) \right]$

Optimal predictor (Bayes Rule) depends on unknown P_{XY} , so instead learn a good prediction rule from training data $\{(X_i, Y_i)\}_{i=1}^n \stackrel{\text{iid}}{\sim} P_{XY}(\text{unknown})$ max $\mathbb{E}_{x,y \sim p(x,y)} \left[\log p(y|x)\right]$

- ML has been largely focused on this ...
- But Lots of other problem settings are coming up:
 - What if we *also have* unlabeled data?
 - What if we only have unlabeled data?
 - What if we have poor-quality labels (e.g., coarse or potentially mistaken?)
 - What if we have many datasets, but one somehow differing from another?
 - What if we only have one example, or a few per (new) class?

0

And wait, there are more!

- Transfer Learning
- Semi-supervised learning
- One/Few-shot learning
- Un/Self-Supervised Learning
- Domain adaptation
- Meta-Learning
- Zero-shot learning
- Continual / Lifelong-learning
- Multi-modal learning
- Multi-task learning
- Active learning

Setting	Source	Target	Shift Type
Semi-supervised	Single labeled	Single unlabeled	None
Domain	Single	Single	Non-
Adaptation	labeled	unlabeled	semantic
Domain	Multiple	Unknown	Non-
Generalization	labeled		semantic
Cross-Task	Single	Single	Semantic
Transfer	labeled	unlabeled	
Few-Shot	Single	Single few-	Semantic
Learning	labeled	labeled	
Un/Self- Supervised	Single unlabeled	Many labeled	Both/Task

• ...

Particularly Meaningful for CV ...



Unlabeled data, X_i

Cheap and abundant!

Labeled data, Y_i

Expensive and scarce!

Particularly Meaningful for CV ...



1s/class	2.4s/instance	10s/instance	17s/instance	78s/instance

Annotation time

Particularly Meaningful for CV ...

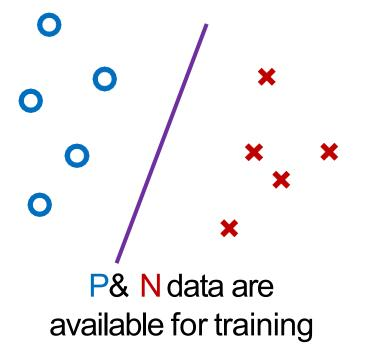


A Whole Big Field! We try to cover a few ...


- Semi-Supervised and Weakly-Supervised Learning
- Few-Shot Learning
- Active Learning
- Transfer and Multi-Task Learning
- Self-Supervised Learning

Problem settings in a nutshell

PN learning (i.e., supervised learning)



PNU learning (i.e., semi-supervised learning)



PU learning



O : positive data

★ : negative data

: unlabeled data

What is Semi-Supervised Learning?

Supervis	ed Learning	0	Training data: both labeled	
(x, y)	$(y) \sim p(x, y)$		(image, label) and unlabele data (image)	d
max	$\mathbb{E}_{p} = \max\{p \in \mathcal{D}(y x)\}$	0	Goal: Use unlabeled data	to
	Cognitive science			ng
Semi-Su	Computational model of how humans learn from	m	labeled and unlabeled	led
	data.			er
D_U	$ullet$ concept learning in children: $\mathbf{x}{=}$ animal, y)= (concept (e.g., dog)	
	 Daddy points to a brown animal and says 	"c	log!"	
	 Children also observe animals by themselve 	/es		J

An Incomplete List of Methods

- Confidence & Entropy "no matter what, be confident"
 - Pseudo labeling
 - Entropy minimization
 - Virtual Adversarial Training
- Label Consistency "label is robust to perturbations"
 - Pseudo labeling, yet applying different sample augmentations
 - Temporal Ensembling, Mean Teacher ...
- Regularization
 - Weight decay, Dropout ...
 - Strong/unsupervised data augmentation: MixUp, CutOut, MixMatch ...
- Co-Training / Self-Training / Pseudo Labeling / Noisy Student

Pseudo Labeling

Pseudo-Label : The Simple and Efficient Semi-Supervised Learning Method for Deep Neural Networks

Dong-Hyun Lee

SAYIT78@GMAIL.COM

Nangman Computing, 117D Garden five Tools, Munjeong-dong Songpa-gu, Seoul, Korea

Abstract

We propose the simple and efficient method of semi-supervised learning for deep neural networks. Basically, the proposed network is trained in a supervised fashion with labeled and unlabeled data simultaneously. For unlabeled data, Pseudo-Labels, just picking up the class which has the maximum predicted probability, are used as if they were true labels. This is in effect equivalent to Entropy Regularization. It favors a low-density separation between classes, a commonly assumed prior for semi-supervised learning. With Denoising Auto-Encoder and Dropout, this simple method outperforms conventional methods for semi-supervised learning with very small labeled data on the MNIST handwritten digit dataset.

and unsupervised tasks using same neural network simultaneously. In (Ranzato et al., 2008), the weights of each layer are trained by minimizing the combined loss function of an autoencoder and a classifier. In (Larochelle et al., 2008), *Discriminative Restricted Boltzmann Machines* model the joint distribution of an input vector and the target class. In (Weston et al., 2008), the weights of all layers are trained by minimizing the combined loss function of a global supervised task and a *Semi-Supervised Embedding* as a regularizer.

In this article we propose the simpler way of training neural network in a semi-supervised fashion. Basically, the proposed network is trained in a supervised fashion with labeled and unlabeled data simultaneously. For unlabeled data, *Pseudo-Labels*, just picking up the class which has the maximum predicted probability every weights update, are used as if they were true la-

• Simple idea:

- Train on labeled data
- Make predictions on unlabeled data
- Pick confident predictions, and add to training data
- Can do end-to-end (no need to separate stages)

Issues:

- "Under-confidence" or flatness "sharpening" by entropy minimization
- "Overconfidence"? Need better uncertainty quantification

Label Consistency with Data Augmentations





Make sure that the logits are similar

More Data Augmentations -> Regularization



(a) Original



(f) Rotate {90°, 180°, 270°}





(g) Cutout






(h) Gaussian noise

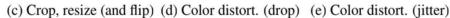




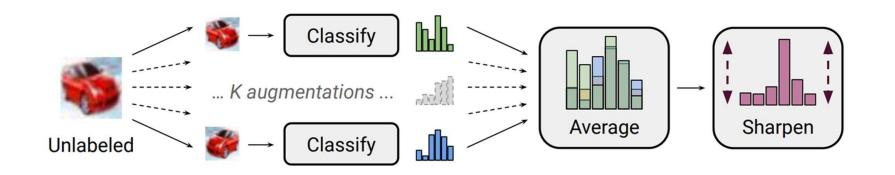
(i) Gaussian blur



(j) Sobel filtering



MixMatch: A Holistic Approach for Semi-Supervised Learning



 $\lambda \sim \text{Beta}(\alpha, \alpha)$ $\lambda' = \max(\lambda, 1 - \lambda)$ $x' = \lambda' x_1 + (1 - \lambda') x_2$ $p' = \lambda' p_1 + (1 - \lambda') p_2$ MixUp

Algorithm 1 MixMatch takes a batch of labeled data \mathcal{X} and a batch of unlabeled data \mathcal{U} and produces a collection \mathcal{X}' (resp. \mathcal{U}') of processed labeled examples (resp. unlabeled with guessed labels).

- 1: Input: Batch of labeled examples and their one-hot labels $\mathcal{X} = ((x_b, p_b); b \in (1, ..., B))$, batch of unlabeled examples $\mathcal{U} = (u_b; b \in (1, ..., B))$, sharpening temperature *T*, number of augmentations *K*, Beta distribution parameter α for MixUp.
- 2: for b = 1 to B do
- 3: $\hat{x}_b = \text{Augment}(x_b)$ // Apply data augmentation to x_b
- : for k = 1 to K do
- 5: $\hat{u}_{b,k} = \text{Augment}(u_b)$ // Apply k^{th} round of data augmentation to u_b

6: end for

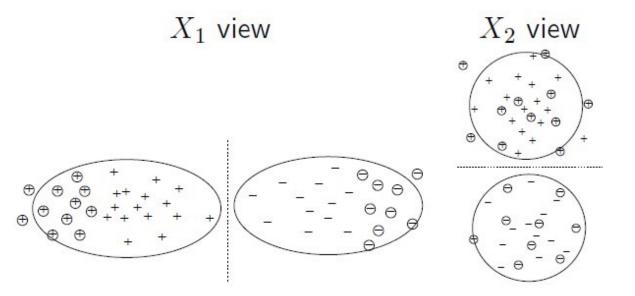
- 7: $\bar{q}_b = \frac{1}{K} \sum_k p_{\text{model}}(y \mid \hat{u}_{b,k}; \theta) // Compute average predictions across all augmentations of <math>u_b$ 8: $q_b = \text{Sharpen}(\bar{q}_b, T) // Apply temperature sharpening to the average prediction (see eq. (7))$
- 8: $q_b = \text{Sharpen}(\bar{q}_b, T)$ // Apply temperature sharpening to the average prediction (see eq. (7)) 9: end for
- 10: $\hat{\mathcal{X}} = ((\hat{x}_b, p_b); b \in (1, ..., B))$ // Augmented labeled examples and their labels
- 11: $\hat{\mathcal{U}} = ((\hat{u}_{b,k}, q_b); b \in (1, ..., B), k \in (1, ..., K))$ // Augmented unlabeled examples, guessed labels 12: $\mathcal{W} = \text{Shuffle}(\text{Concat}(\hat{\mathcal{X}}, \hat{\mathcal{U}}))$ // Combine and shuffle labeled and unlabeled data
- 12: $W = \text{Snuffle}(\text{Concat}(\mathcal{X}, \mathcal{U})) // \text{Combine and shuffle labeled and unlabeled data}$
- 13: $\mathcal{X}' = (\operatorname{MixUp}(\hat{\mathcal{X}}_i, \mathcal{W}_i); i \in (1, \dots, |\hat{\mathcal{X}}|)) / / Apply \operatorname{MixUp}$ to labeled data and entries from \mathcal{W}
- 14: $\mathcal{U}' = \left(\operatorname{MixUp}(\hat{\mathcal{U}}_i, \mathcal{W}_{i+|\hat{\mathcal{X}}|}); i \in (1, \dots, |\hat{\mathcal{U}}|)\right) / / Apply \operatorname{MixUp}$ to unlabeled data and the rest of \mathcal{W}

15: return $\mathcal{X}', \mathcal{U}'$

"Co-Training"

Assumptions

- feature split $x = [x^{(1)}; x^{(2)}]$ exists
- $\bullet \ x^{(1)} \ {\rm or} \ x^{(2)}$ alone is sufficient to train a good classifier



"Co-Training"

- (Blum & Mitchell, 1998) (Mitchell, 1999) assumes that
 - features can be split into two sets;
 - each sub-feature set is sufficient to train a good classifier.
- Initially two separate classifiers are trained with the labeled data, on the two sub-feature sets respectively.
- Each classifier then classifies the unlabeled data, and "teaches" the other classifier with the few unlabeled examples (and the predicted labels) they feel most confident.
- Each classifier is retrained with the additional training examples given by the other classifier, and the process repeats.

"Co-Training"

Input: labeled data $\{(\mathbf{x}_i, y_i)\}_{i=1}^l$, unlabeled data $\{\mathbf{x}_j\}_{j=l+1}^{l+u}$ each instance has two views $\mathbf{x}_i = [\mathbf{x}_i^{(1)}, \mathbf{x}_i^{(2)}]$, and a learning speed k.

1. let
$$L_1 = L_2 = \{(\mathbf{x}_1, y_1), \dots, (\mathbf{x}_l, y_l)\}.$$

- 2. Repeat until unlabeled data is used up:
- 3. Train view-1 $f^{(1)}$ from L_1 , view-2 $f^{(2)}$ from L_2 .
- 4. Classify unlabeled data with $f^{(1)}$ and $f^{(2)}$ separately.
- 5. Add $f^{(1)}$'s top k most-confident predictions $(\mathbf{x}, f^{(1)}(\mathbf{x}))$ to L_2 . Add $f^{(2)}$'s top k most-confident predictions $(\mathbf{x}, f^{(2)}(\mathbf{x}))$ to L_1 . Remove these from the unlabeled data.

"Noisy Student"

- **Require:** Labeled images $\{(x_1, y_1), (x_2, y_2), ..., (x_n, y_n)\}$ and unlabeled images $\{\tilde{x}_1, \tilde{x}_2, ..., \tilde{x}_m\}$.
- 1: Learn teacher model θ_* which minimizes the cross entropy loss on labeled images

$$\frac{1}{n}\sum_{i=1}^{n}\ell(y_i, f^{noised}(x_i, \theta))$$

2: Use an unnoised teacher model to generate soft or hard pseudo labels for unlabeled images

 $\tilde{y}_i = f(\tilde{x}_i, \theta_*), \forall i = 1, \cdots, m$

3: Learn student model θ'_* which minimizes the cross entropy loss on labeled images and unlabeled images with noise added to the student model

$$\frac{1}{n}\sum_{i=1}^{n}\ell(y_i, f^{noised}(x_i, \theta')) + \frac{1}{m}\sum_{i=1}^{m}\ell(\tilde{y}_i, f^{noised}(\tilde{x}_i, \theta'))$$

4: Iterative training: Use the student as a teacher and go back to step 2.

Method	# Params	Extra Data	Top-1 Acc.	Top-5 Acc
ResNet-50 [23]	26M	-	76.0%	93.0%
ResNet-152 [23]	60M	-	77.8%	93.8%
DenseNet-264 [28]	34M	-	77.9%	93.9%
Inception-v3 [67]	24M	-	78.8%	94.4%
Xception [11]	23M	-	79.0%	94.5%
Inception-v4 [65]	48M	-	80.0%	95.0%
Inception-resnet-v2 [65]	56M	-	80.1%	95.1%
ResNeXt-101 [75]	84M	-	80.9%	95.6%
PolyNet [83]	92M	-	81.3%	95.8%
SENet [27]	146M	-	82.7%	96.2%
NASNet-A [86]	89M	-	82.7%	96.2%
AmoebaNet-A [54]	87M	-	82.8%	96.1%
PNASNet [39]	86M	-	82.9%	96.2%
AmoebaNet-C [13]	155M	-	83.5%	96.5%
GPipe [30]	557M	-	84.3%	97.0%
EfficientNet-B7 [69]	66M	-	85.0%	97.2%
EfficientNet-L2 [69]	480M	-	85.5%	97.5%
ResNet-50 Billion-scale [76]	26M		81.2%	96.0%
ResNeXt-101 Billion-scale [76]	193M	2 SD in the last of the test	84.8%	-
ResNeXt-101 WSL [44]	829M	3.5B images labeled with tags	85.4%	97.6%
FixRes ResNeXt-101 WSL [71]	829M		86.4%	98.0%
Noisy Student (L2)	480M	300M unlabeled images	87.4%	98.2%

Weakly-supervised Learning

Weak Supervision: Lower degree (or cheaper, simper) annotations at training stage than the required outputs at the testing stage.

- The most prominent example in CV: Segmentation!!!
- Will be discussed in the later "Special Topic"



Training Stage (Weakly-supervised Annotations)

Testing Stage

Few-Shot Learning

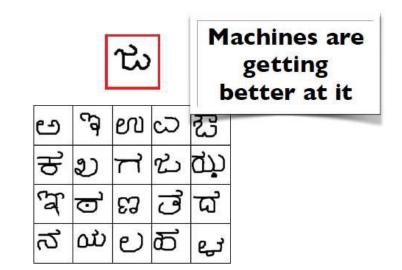
People are good at it



Human-level concept learning through probabilistic program induction

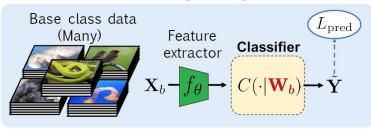
Brenden M. Lake,^{1*} Ruslan Salakhutdinov,² Joshua B. Tenenbaum³





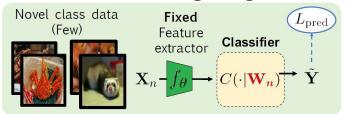
Normal Approach?

- Do what we always do: Fine-tuning
 - Train classifier on base classes



Training stage

- Freeze features
- Learn classifier weights for new classes using few amounts of labeled data (during "query" time!)
 Fine-tuning stage



A Closer Look at Few-shot Classification, Wei-Yu Chen, Yen-Cheng Liu, Zsolt Kira, Yu-Chiang Frank Wang, Jia-Bin Huang

Cons?

- The training we do on the base classes does not factor the task into account
- No notion that we will be performing a bunch of N-way tests
- **Idea:** simulate what we will see during test time and can do that many times!

Meta Learning Approach

• Set up a set of smaller tasks *during training* which simulates what we will be doing during testing



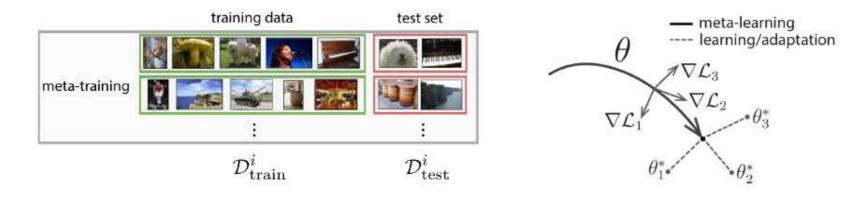
- Can optionally pre-train features on held-out base classes (not typical)
- Testing stage is now the same, but with new classes

(More Sophisticated) Meta Learning Approaches

- Learn gradient descent "learning to optimize"
 - Parameter initialization and update rules
 - Output:
 - Parameter initialization
 - Meta-learner that decides how to update parameters
- Learn an initialization and use normal gradient descent (MAML)
 - Output:
 - Just parameter initialization!
 - We are using SGD

Model-Agnostic Meta-Learning (MAML)

a general recipe:



$$\theta \leftarrow \theta - \beta \sum_{i} \nabla_{\theta} \underbrace{\mathcal{L}(\theta - \alpha \nabla_{\theta} \mathcal{L}(\theta, \mathcal{D}_{\text{train}}^{i}), \mathcal{D}_{\text{test}}^{i})}_{\text{"meta-loss" for task } i}$$

* in general, can take more than one gradient step here
** we often use 4 – 10 steps

Chelsea Finn



Finn et al., "Model-Agnostic Meta-Learning"

Active Learning

From Education . . .

C. Bonwell and J. Eison [1]: In active learning, students participate in the process and students participate when they are doing something besides passively listening. It is a model of instruction or an education action that gives the responsibility of learning to learners themselves.

... to Machine Learning:

Settles [2, p.5]: Active learning systems attempt to overcome the labeling bottleneck by asking queries in the form of unlabeled instances to be labeled by an oracle. In this way, the active learner aims to achieve high accuracy using as few labeled instances as possible, thereby minimizing the cost of obtaining labeled data.

[1] Charles C. Bonwell and James A. Eison. Active learning: Creating excitement in the classroom. ASHE-ERIC Higher Education Report, 1, 1991. [2] Burr Settles. Active learning literature survey. Computer Sciences Technical Report 1648, University of Wisconsin-Madison, Madison, Wisconsin, USA, 2009.

Active Learning

Setting

- Some information is costly (some not)
- Active learner controls selection process

Objective

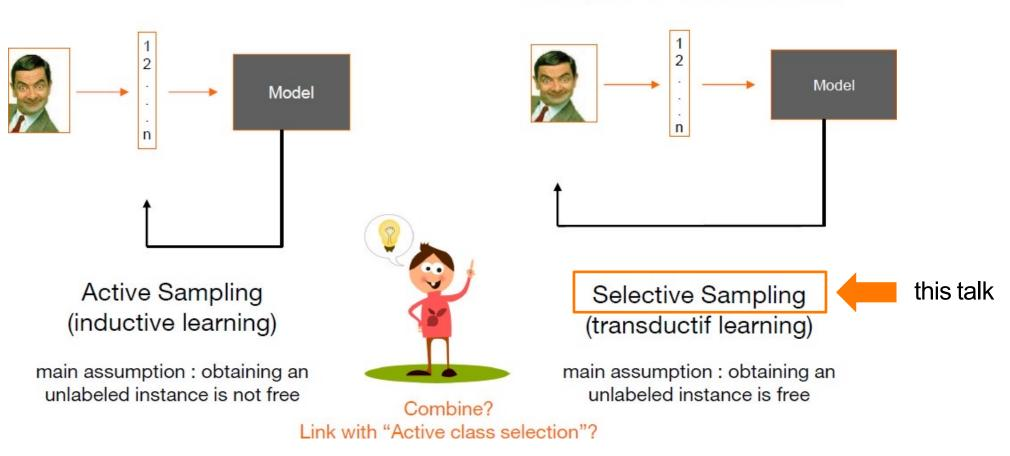
- Select the most valuable information
- Baseline: Random selection

Historical Remarks

- Optimal experimental design
 - Valerii V. Fedorov. "Theory of Optimal Experiments Design", Academic Press, 1972.
- Learning with queries/query synthesis
 - Dana Angluin. "Queries and concept learning", Machine Learning, 2:319{342,1988.
- Selective sampling
 - David Cohn, L. Atlas, R. Ladner, M. El-Sharkawi, R. Il Marks, M. Aggoune, and D. Park. "Training connectionist networks with queries and selective sampling", In Advances in Neural Information Processing Systems (NIPS). Morgan Kaufmann, 1990.

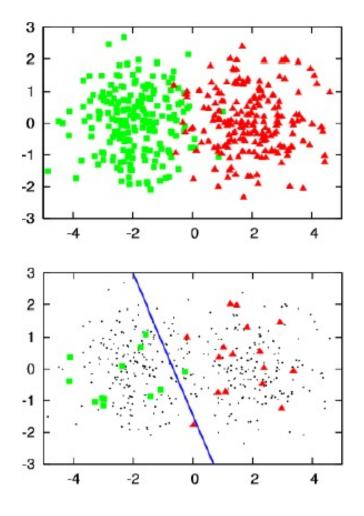
Selective Data Acquisition Tasks

A short diverticula



from pool of unlabelled data

Uncertainty sampling



Idea

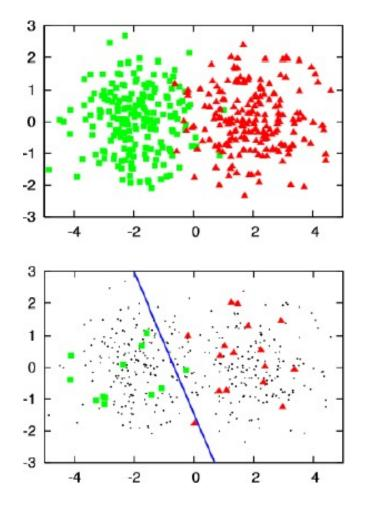
Select those instances where we are least certain about the label

Approach

- 3 labels preselected
- Linear classifier
- Use distance to the decision boundary as uncertainty measure

"Training connectionist networks with queries and selective sampling". David Cohn, L. Atlas, R. Ladner, M. El-Sharkawi, R. II Marks, M. Aggoune, and D. Park. In Advances in Neural Information Processing Systems (NIPS). Morgan Kaufmann, 1990.

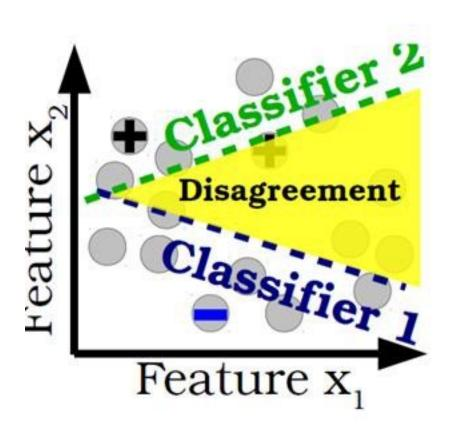
Uncertainty sampling



- easy to implementfast
- -- no exploration (often combined with random sampling)
- impact not considered (density weighted extensions exist)
 problem with complex structures (performance can be even worse than random)

Pure exploitation, does not explore Can get stuck in regions with high Bayesian error

Ensemble-based Sampling



ldea

Use disagreement between base classifiers

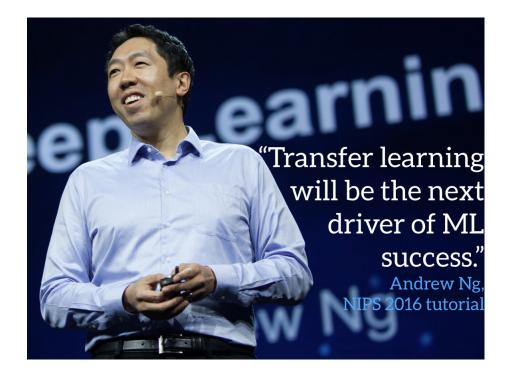
Approach

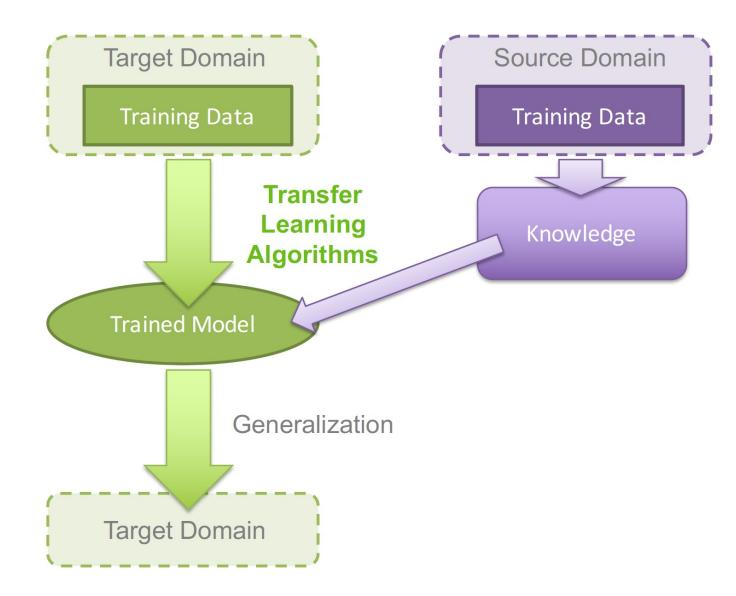
- 1. Get an initial set of labels
- 2. Split that set into (overlapping) subsets
- 3. On each subset, train a different base-classifier
- 4. Repeat until stop
- 5. On each unlabeled instance do
- Apply all base-classifiers
- 7. Request label, if base-classifiers disagree
- 8. Update all base-classifiers
- 9. Go to step 4

"Query by committee", H. Sebastian Seung, Manfred Opper, and Haim Sompolinsky. Fifth workshop on computational learning theory. Morgan Kaufmann, 1992.

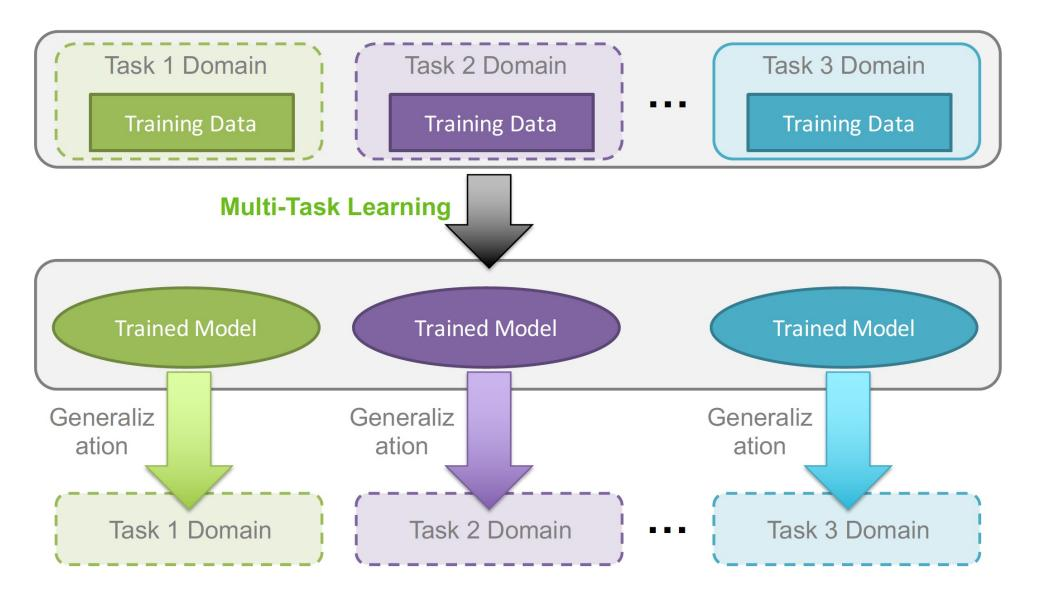
Transfer Learning

Improve Learning New Task by Learned Task





Multi-Task Learning



Transfer Learning: Main Solutions

• Instance (Data) Transfer

- Reweight instances of target data according to source
- Example: importance sampling; some "style-transfer" for data adaptation

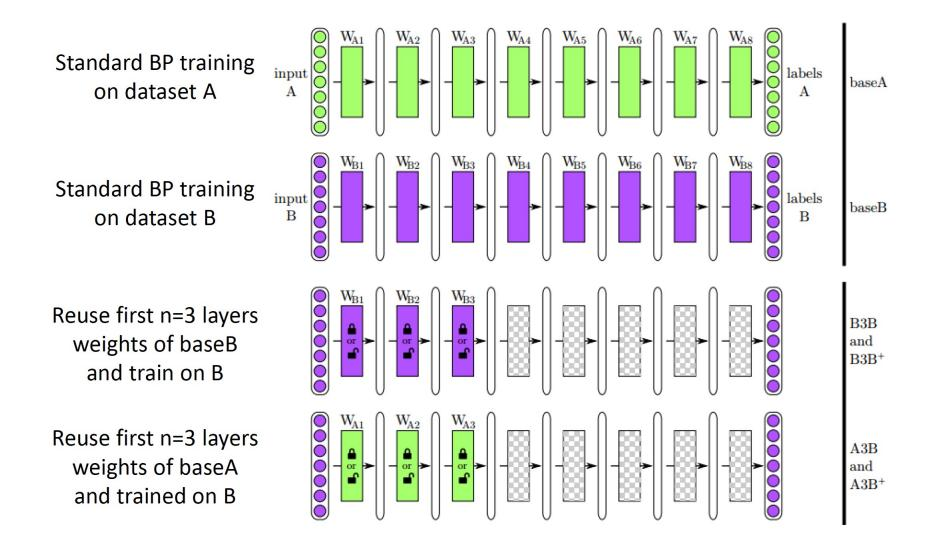
• Feature Transfer

- Mapping features of source and target data in a common space
- Example: TCA; common pre-training + tuning methods in DL

• Parameter Transfer

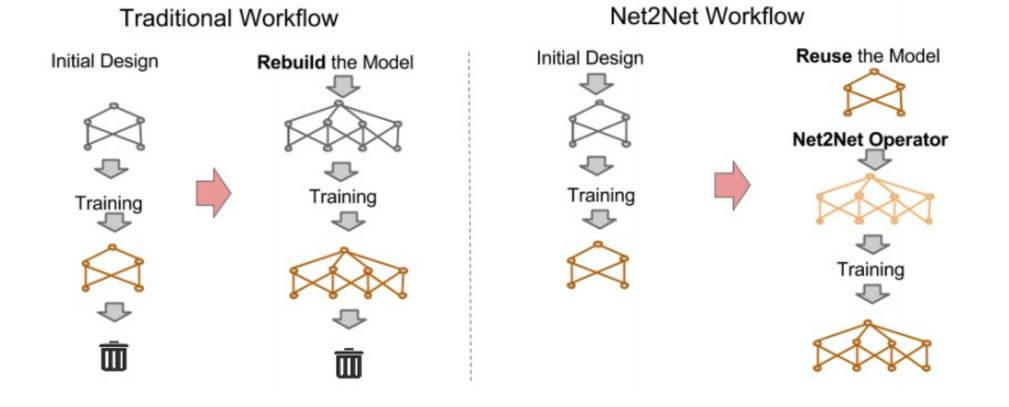
- Learn target model parameters according to source model
- Example: Multi-task learning; Net2Net

How transferable are deep learning features?

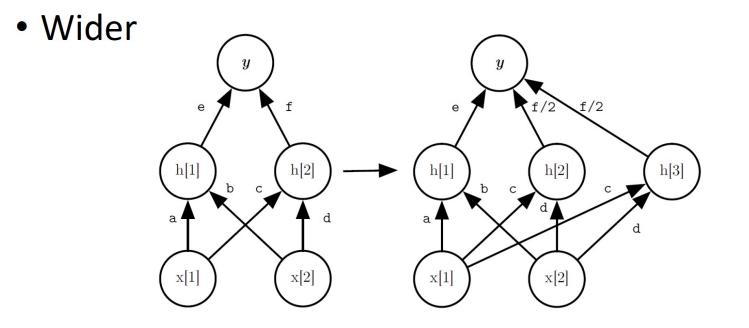


Net2Net Transfer

• Net2Net reuses information of an already trained deep model to speedup training of a new model (potentially different topology)



Net2Net Transfer



• Deeper

Original Model

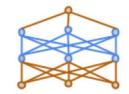


÷

Layers that Initialized as Identity Mapping



A Deeper Model Contains Identity Mapping Initialized Layers



The Multi-Blah Family

• Multi-Task Learning

- A set of related machine learning tasks
- Different samples, (usually) same features for each task

• Multi-View Learning

- A learning task involving a set of different views of the same set of objects (e.g., text and image descriptions)
- Same samples, different features for each view

• Multi-Label Learning

- A learning task where the prediction for each sample includes multiple labels (e.g., news categories)
- Can be considered as multi-task with the same data matrices

• Multi-Class Learning

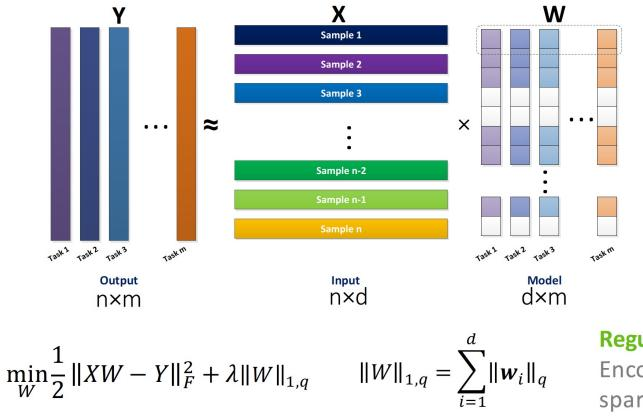
- A classification task where the label can be multiple values (e.g., weather prediction)
- Can be considered as multi-label with mutual exclusive labels.

Multi-Task Learning: Main Solutions

- Direct Parameter Sharing (straightforward)
 - Examples: shared weights or activations in neural networks; shared parameters in Gaussian process
- Structural Regularization (today's focus)
 - Can be designed to incorporate various assumptions and domain knowledge
 - Can be trained using large-scale optimization algorithms on big data
 - The key is to design the regularization term that couples the tasks.

Multi-Task Learning with Joint Sparsity

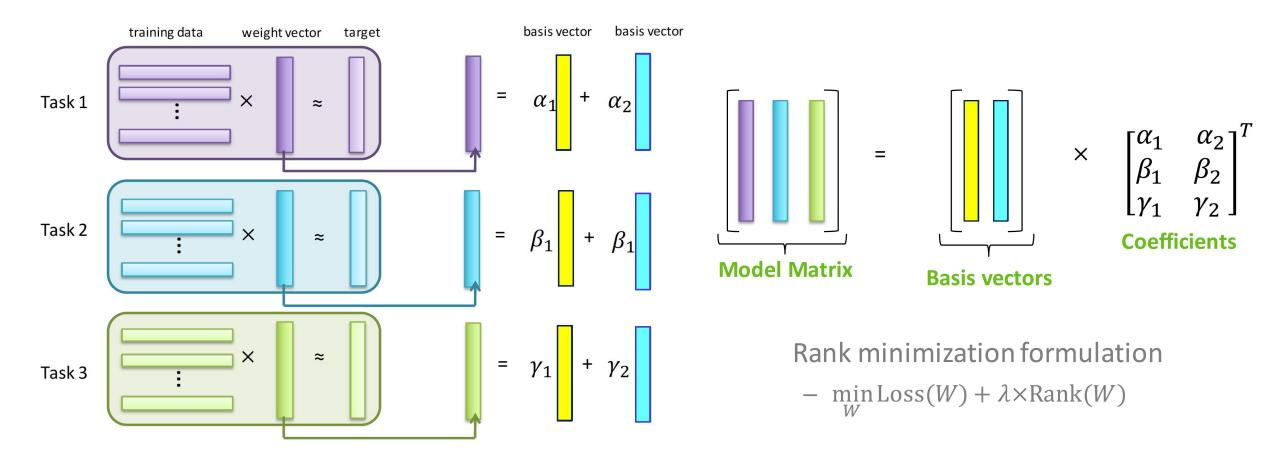
- Using group sparsity: ℓ_1/ℓ_q -norm regularization
- When q>1 we have group sparsity.



Regularization Encourages group sparsity

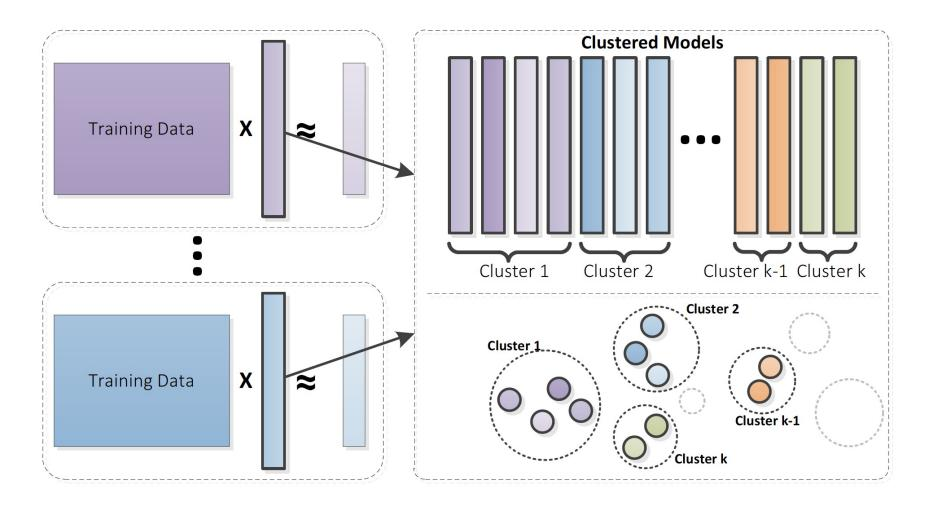
Multi-Task Learning with Low-Rank Parameters

• Capture task relatedness via a shared low-rank structure

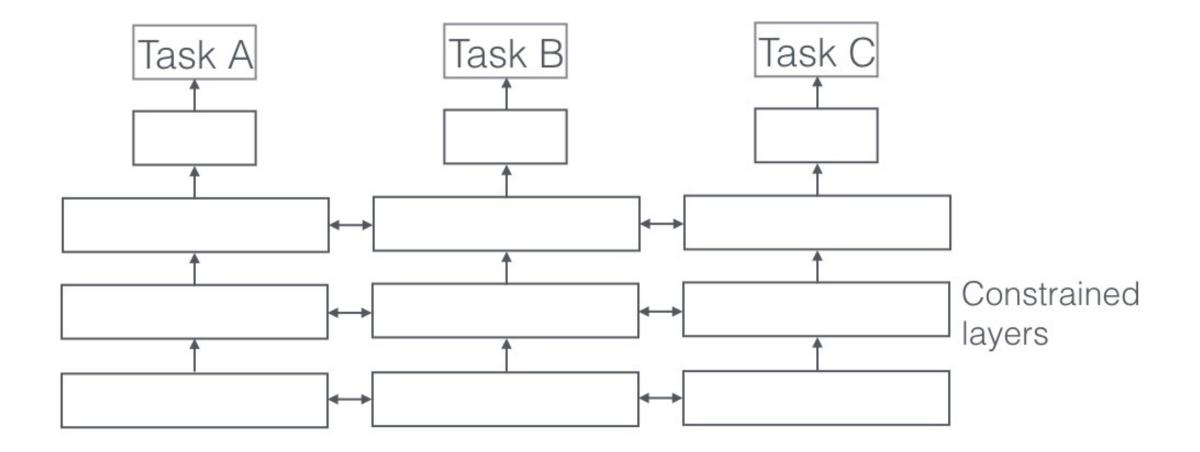


Clustered Multi-Task Learning

• Use regularization to capture clustered structures.



Multi-Task Learning in DNNs



Now let's get ambitious: learning with NO Labels!!

"Pure" Reinforcement Learning (cherry)

The machine predicts a scalar reward given once in a while.

A few bits for some samples

Supervised Learning (icing)


- The machine predicts a category or a few numbers for each input
- Predicting human-supplied data
- ▶ 10→10,000 bits per sample

Self-Supervised Learning (cake génoise)

- The machine predicts any part of its input for any observed part.
- Predicts future frames in videos
- Millions of bits per sample

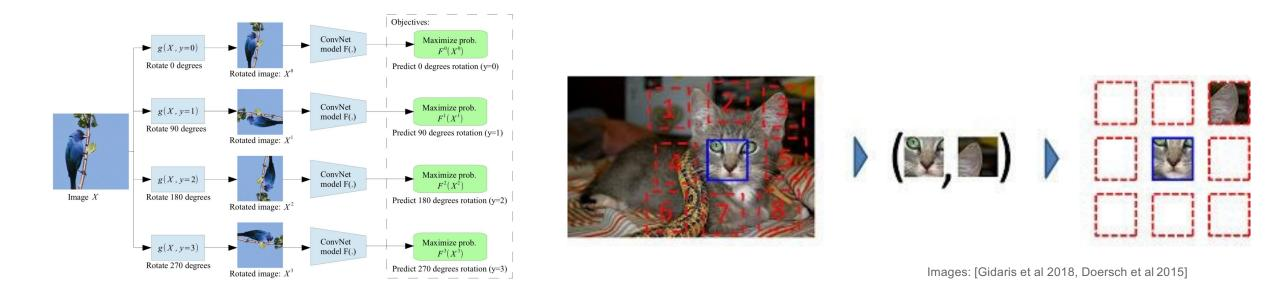
First category of unsupervised learning

- Generative modeling
 - Generate or otherwise model pixels in the input space
 - Pixel-level generation is computationally expensive
 - Generating images of high-fidelity may not be necessary for representation learning



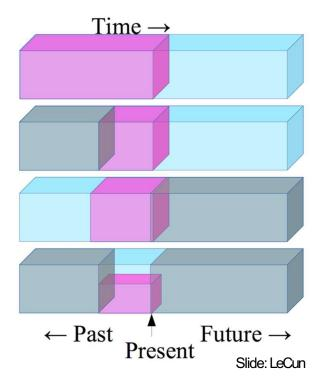
Second category of unsupervised learning

- Discriminative modeling
 - Train networks to perform *pretext tasks* where both the inputs and labels are derived from an unlabeled dataset.
 - Heuristic-based pretext tasks: rotation prediction, relative patch location prediction, colorization, solving jigsaw puzzle.
 - Many heuristics seem ad-hoc and may be limiting.



Motivation and Methodology


- Predict any part of the input from any other part.
- Predict the future from the past.
- Predict the future from the recent past.
- Predict the past from the present.
- Predict the top from the bottom.
- Predict the occluded from the visible
- Pretend there is a part of the input you don't know and predict that.



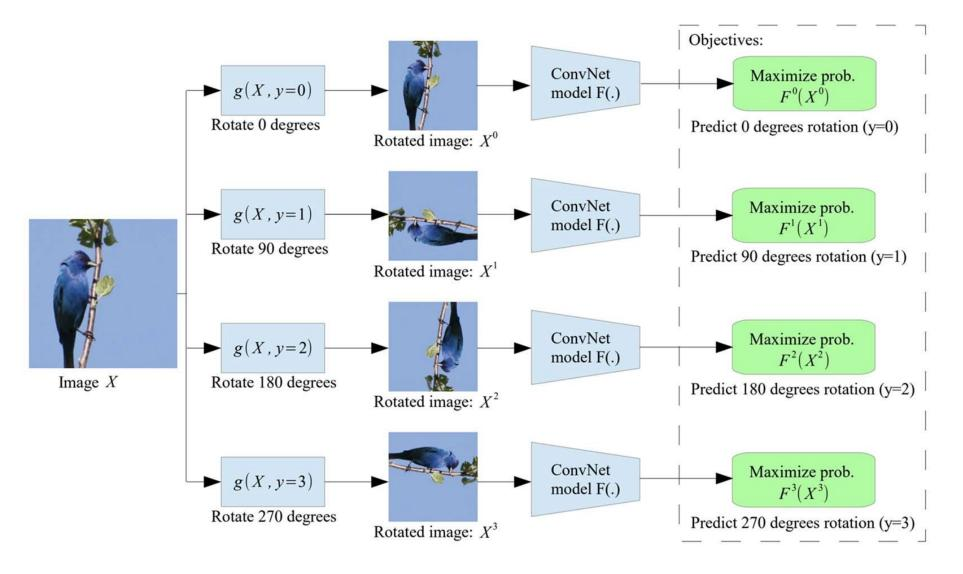
Main Tasks in Use:

- Reconstruct from a corrupted (or partial) version
 - Denoising Autoencoder
 - In-painting
 - Colorization
- Visual common-sense tasks
 - Relative patch prediction
 - Jigsaw puzzles
 - Rotation
- Contrastive Learning
 - word2vec
 - Contrastive Predictive Coding (CPC)
 - MoCO, simCLR ...

Example 1: Solving Jigsaw Puzzles



Example 2: Rotation



Simple Contrastive Learning (simCLR)

A Simple Framework for Contrastive Learning of Visual Representations

Ting Chen¹ Simon Kornblith¹ Mohammad Norouzi¹ Geoffrey Hinton¹

- **Simple idea:** maximizing the agreement of representations under data transformation, using a contrastive loss in the latent/feature space
- **Super effective:** 10% relative improvement over previous SOTA (cpc v2), outperforms AlexNet with 100X fewer labels

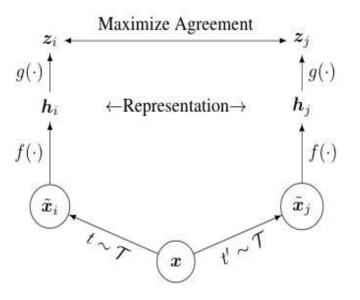
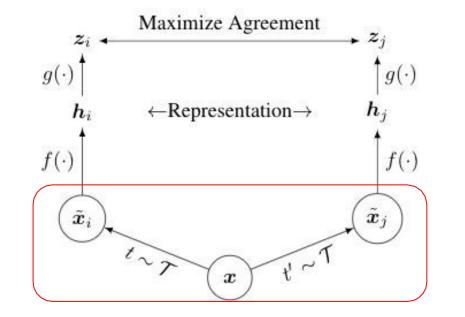


Figure 2. A framework for contrastive representation learning. Two separate stochastic data augmentations $t, t' \sim T$ are applied to each example to obtain two correlated views. A base encoder network $f(\cdot)$ with a projection head $g(\cdot)$ is trained to maximize agreement in *latent representations* via a contrastive loss.

simCLR uses random crop and color distortion for augmentation.

Examples of augmentation applied to the left most images:

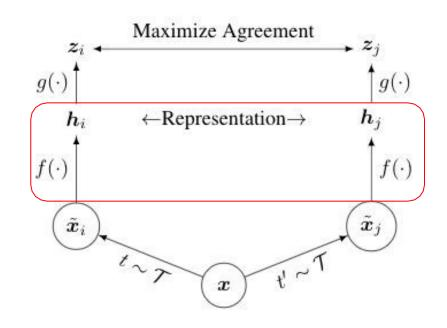






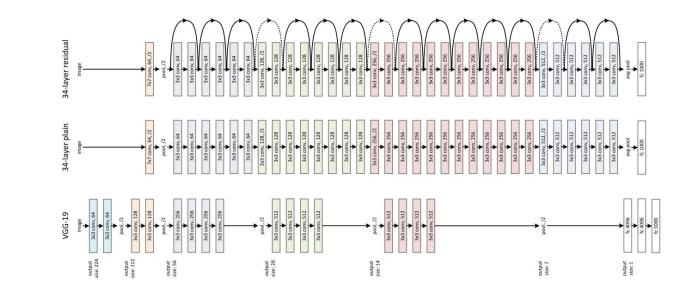


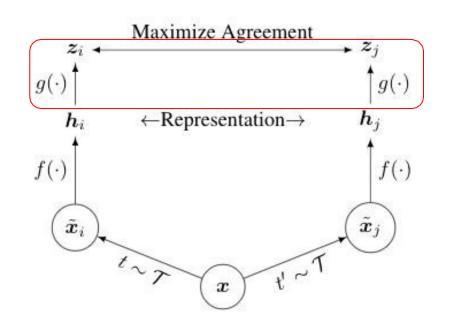




f(x) is the base network that computes internal representation.

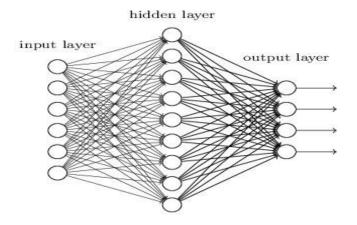
Default simCLR use (unconstrained) ResNet in this work. However, it can be other networks.

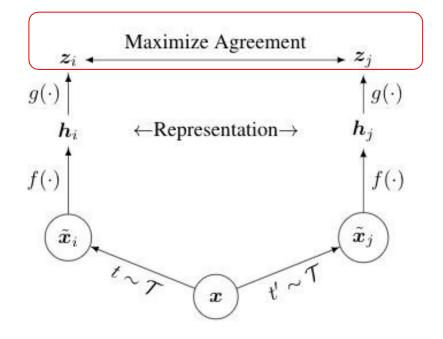




g(h) is a projection network that project representation to a latent space.

simCLR use a 2-layer non-linear MLP





Maximize agreement using a contrastive task:

Given $\{x_k\}$ where two different examples x_i and x_j are a positive pair, identify x_j in $\{x_k\}_{k!=i\}$ for x_i .



Loss function:

Let
$$\sin(\boldsymbol{u}, \boldsymbol{v}) = \boldsymbol{u}^{\top} \boldsymbol{v} / \|\boldsymbol{u}\| \|\boldsymbol{v}\|$$

$$\ell_{i,j} = -\log \frac{\exp(\sin(\boldsymbol{z}_i, \boldsymbol{z}_j) / \tau)}{\sum_{k=1}^{2N} \mathbb{1}_{[k \neq i]} \exp(\sin(\boldsymbol{z}_i, \boldsymbol{z}_k) / \tau)}$$

simCLR algorithm in pseudo code

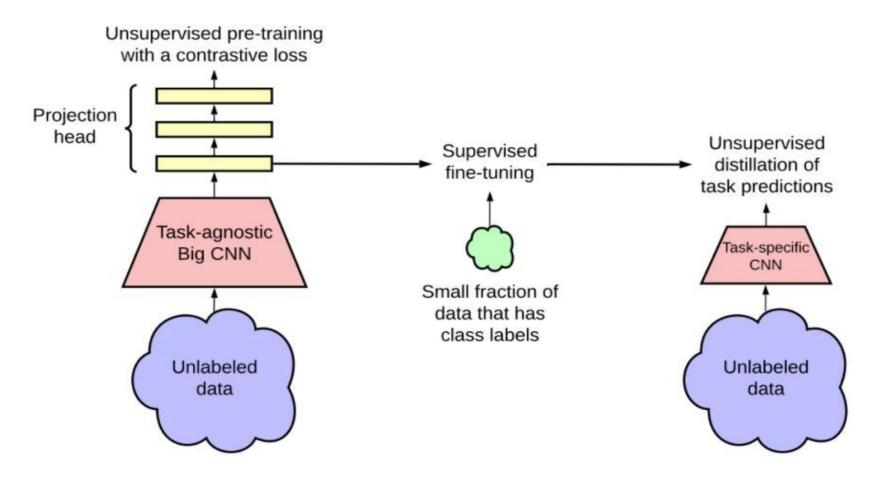
Algorithm 1 SimCLR's main learning algorithm.

```
input: batch size N, temperature \tau, form of f, g, \mathcal{T}.
for sampled mini-batch \{x_k\}_{k=1}^N do
   for all k \in \{1, ..., N\} do
       draw two augmentation functions t \sim T, t' \sim T
       # the first augmentation
       \tilde{\boldsymbol{x}}_{2k-1} = t(\boldsymbol{x}_k)
       \boldsymbol{h}_{2k-1} = f(\tilde{\boldsymbol{x}}_{2k-1})
                                                               # representation
       \boldsymbol{z}_{2k-1} = g(\boldsymbol{h}_{2k-1})
                                                                     # projection
       # the second augmentation
       \tilde{\boldsymbol{x}}_{2k} = t'(\boldsymbol{x}_k)
       \boldsymbol{h}_{2k} = f(\tilde{\boldsymbol{x}}_{2k})
                                                               # representation
       \boldsymbol{z}_{2k} = g(\boldsymbol{h}_{2k})
                                                                     # projection
   end for
   for all i \in \{1, ..., 2N\} and j \in \{1, ..., 2N\} do
       s_{i,j} = \mathbf{z}_i^{\top} \mathbf{z}_j / (\tau \| \mathbf{z}_i \| \| \mathbf{z}_j \|) # pairwise similarity
   end for
   define \ell(i, j) as -s_{i,j} + \log \sum_{k=1}^{2N} \mathbb{1}_{[k \neq i]} \exp(s_{i,k})
   \mathcal{L} = \frac{1}{2N} \sum_{k=1}^{N} \left[ \ell(2k-1,2k) + \ell(2k,2k-1) \right]
   update networks f and g to minimize \mathcal{L}
end for
return encoder network f
```

Take-home key points:

- No memory bank, but benefit from large batch sizes (at least, 1k-2k per minibatch)
- To avoid shortcut, use global BN (Compute BN statistics over all cores)
- Composition of augmentations are crucial. And contrastive learning needs stronger data/color augmentation than supervised learning
- A nonlinear projection head improves the representation quality of the layer before it
- "Temperature hyperparameter" in the contrastive loss is very critical
- Unsupervised contrastive learning benefits (more) from bigger models (simCLR v2)
- simCLR can immediately be used to few-shot, semi-supervised, and transfer learning

simCLR as a strong semi-supervised learner



"Pre-train, Fine-tune, and Distill"

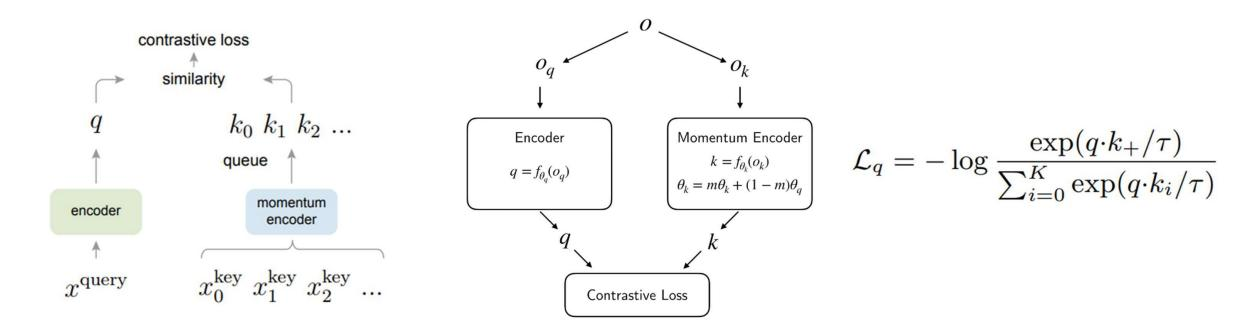
- **Surprise:** Bigger models are more label-efficient!
- Using pre-training + fine-tuning, "the fewer the labels, the bigger the model"

Momentum Contrast (MoCo)

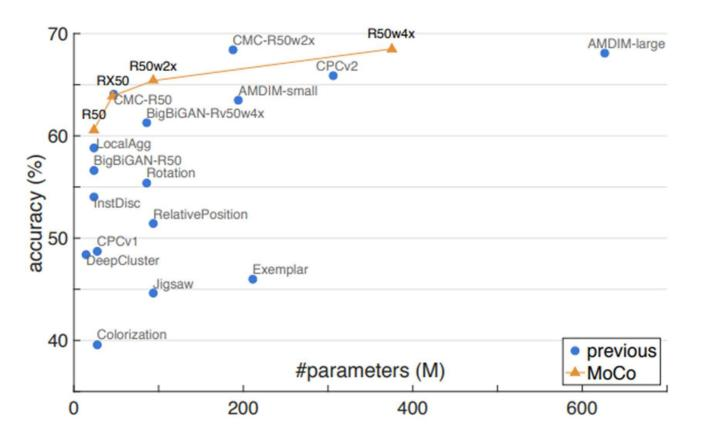
Momentum Contrast for Unsupervised Visual Representation Learning

Kaiming He Haoqi Fan Yuxin Wu Saining Xie Ross Girshick

Facebook AI Research (FAIR)



Momentum Contrast (MoCo)



method	architecture	#params (M)	accuracy (%)
Exemplar [17]	R50w3×	211	46.0 [38]
RelativePosition [13]	$R50w2 \times$	94	51.4 [38]
Jigsaw [45]	$R50w2 \times$	94	44.6 [38]
Rotation [19]	Rv50w4×	86	55.4 [38]
Colorization [64]	R101*	28	39.6 [14]
DeepCluster [3]	VGG [53]	15	48.4 [4]
BigBiGAN [16]	R50	24	56.6
	Rv50w4×	86	61.3
methods based on con	trastive learning	follow:	
InstDisc [61]	R50	24	54.0
LocalAgg [66]	R50	24	58.8
CPC v1 [46]	R101*	28	48.7
CPC v2 [35]	R170 [*] wider	303	65.9
CMC [56]	R50L+ab	47	64.1†
	R50w2×L+ab	188	68.4
AMDIM [2]	AMDIM _{small}	194	63.5
	AMDIM	626	68.1†
MoCo	R50	24	60.6
	RX50	46	63.9
	$R50w2\times$	94	65.4
	$R50w4\times$	375	68.6

Fable 1. Comparison under the linear classification protocol on ImageNet. The figure visualizes the table. All are reported as insupervised pre-training on the ImageNet-1M training set, folowed by supervised linear classification trained on frozen fea-



The University of Texas at Austin Electrical and Computer Engineering Cockrell School of Engineering